

Innovation at Liftshare







Track how often staff are sharing and validate the Parking Permit on a daily basis.



Add your journey

Add your journey details and filter your search to find the best Liftshare for you.

2.

Find another member to car share with

Use the messaging system to arrange with your potential Liftshare partner how and when you will meet.

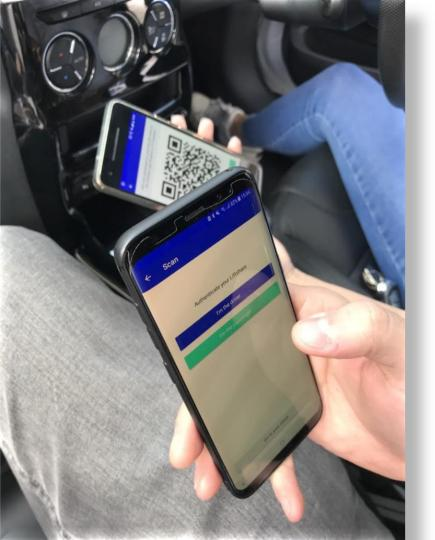
Start sharing!

Once you've accepted the request to share, you're ready to start your Liftshare journey.

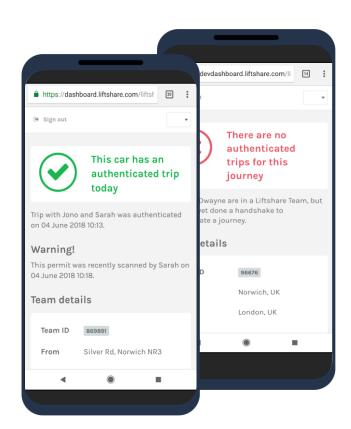




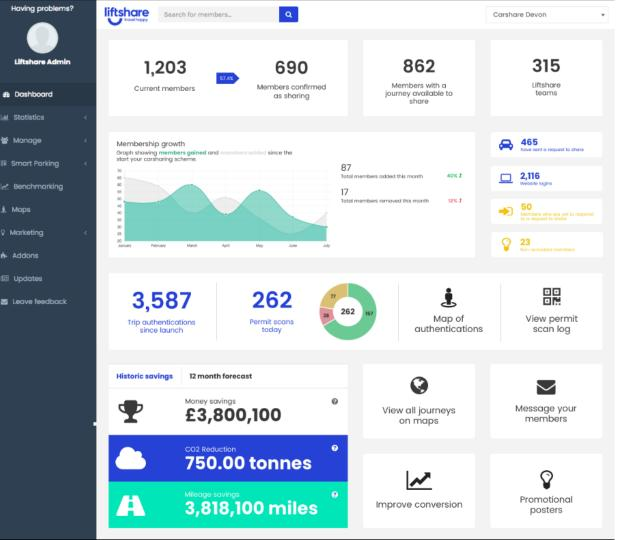
Once a Liftshare team is formed, members can generate a **Liftshare Permit** and place this on the dashboard of their car.



Using the **Liftshare App**, members validate their trip with a **QR code**.



A parking attendant then scans the permit of those parked in dedicated Liftshare bays, and can see if they have authenticated their trip that day with a 'status screen' on their mobile device.



Dashboard

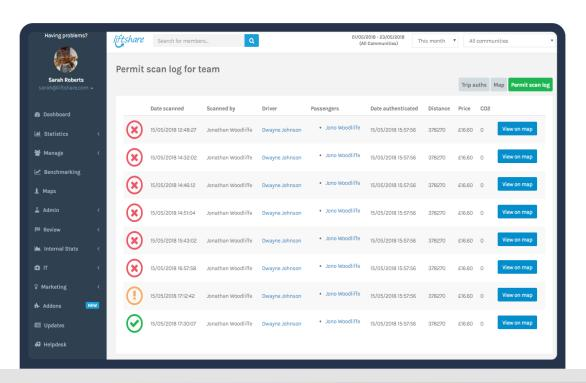
Jul Statistics Manage

Maps Marketing

Addons

Updates

Smart Parking is at the forefront of our user dashboard; showing historic and daily results.



Administrators can then use the Liftshare dashboard to see who is parking in Liftshare bays with and without validating their trip.

Manage car parks/ dedicated car sharing bays and Monitor daily trip sharing validation

Incentivise staff by using the dashboard to track cumulative numbers of sharers and reward accordingly

INDIGO



Working with **Car Park** management providers to make managing your car park easier





merry@liftshare.com

07702 865269